A flexible wheelchair hoist for most vehicles.





The Carolift 40 provides excellent reach, even around to the side of the vehicle to pick up a wheelchair from the pavement. At the same time, it is easy to guide a load through narrow openings. The flexible arm is what makes this possible, in essence the arm can be short or long as needed.

The hoist fits in most vehicles and comes with assisted folding to and from storage position.

The Carolift 40 has manual swivel and powered lift, operated via controls on top of the hoist. Its maximum lift capacity is 40 kg.

### Quick facts

- Flexible hoist arm (180°)
- Powered lift
- Manual swivel
- Assisted folding
- Height can be adjusted by cutting
- Fits almost all car models
- Suitable for both left and right side installations

### Specifications

POWER SUPPLY	12	. V
LIFT CAPACITY	40	) k

To guarantee your safety Autoadapt products are designed and tested according to current directives and standards.

NOTE! Universal mounting bracket is included. Docking devices are sold separately.

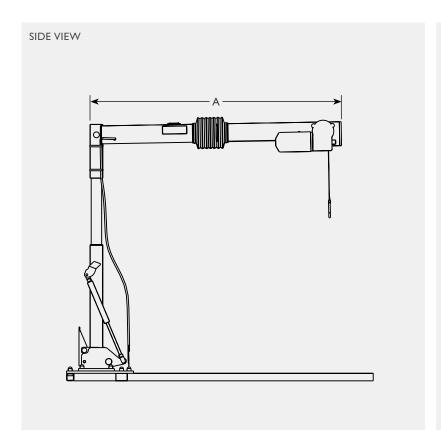


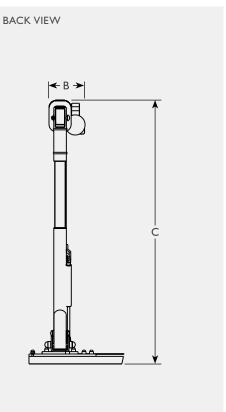


## Carolift® 40

### Dimensions and models

Universal mounting bracket is included. Requires a docking device to lift a wheelchair.





Docking devices

100621 The loop (max 25 kg) 101147 Clamping claw (max 25 kg) **101148** Claw and T-bar (max 25 kg) **101518** for Carony 12"/24"

**104080** for Carony 16"

See page 64 for illustrations and descriptions.

		Length	Width	Height	Suivelran	se foldedlen	gir Foldedhe	ght Lift.capacit	July metal
Carolift	40	Α	В	С					
101663	Carolift 40	84	12	68-88*	0-360°	73-93**	17	40	П

## Carolift® 90 / 140

A fixed wheelchair hoist with both powered lift and swivel.









The Carolift 90 and 140 are wheelchair hoists designed to lift mobility devices weighing up to 90 kg and 140 kg into the boot of a vehicle. Swivel and lift is operated via a hand held control.

To achieve a perfect fit this Carolift can be cut in both height and length upon installation. For vehicles with a sloping boot door the hoist can be folded down in between uses.

#### Ouick facts

- · Powered lift and swivel
- Foldable
- · Height and length can be adjusted by cutting
- Flocked surface treatment provides pleasant grip in both hot and cold weather
- Suitable for both left and right side installations

### Specifications

POWER SUPPLY ...... 12 V
LIFT CAPACITY ....... 90 kg / 140 kg

To guarantee your safety Autoadapt products are designed and tested according to current directives and standards.

**NOTE!** Universal mounting bracket is included. Docking devices are sold separately.



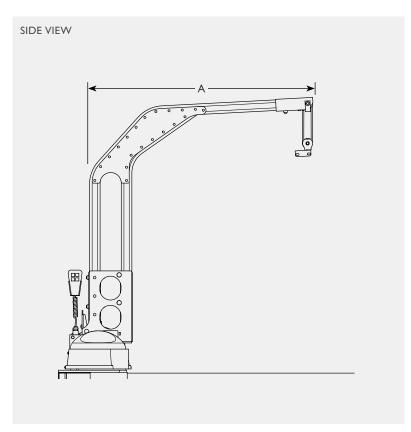
## Carolift® 90 / 140

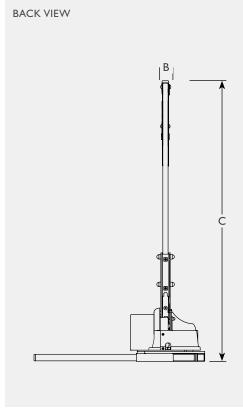
### Dimensions and models

Universal mounting bracket is included.

Requires a docking device to lift a wheelchair.

Docking devices are available separately.





### Docking devices

 100621
 The loop (max 25 kg)
 101518
 for Carony 12"/24"

 101147
 Clamping claw (max 25 kg)
 104080
 for Carony 16"

 101148
 Claw and T-bar (max 25 kg)
 101151
 2 point lift belt (max 90 kg)

 101150
 Claw and T-bar (max 90 kg)
 101152
 4 point lift belt (max 180 kg)

| 101149 | C-arm and T-bar (max 180 kg) | 101666 | Pulley for Carolift 90 (max 90 kg) | 101667 | Pulley for Carolift 140 (max 140 kg)

See page 64 for illustrations and descriptions.

		Length Midth	Height	Snivelrange	kolded length	sdedheight Lift cap?	Unit meight
Carolift	90 / 140	А В	С				
100297	Carolift 90	80-109* 4	80-106**	0-186°	141 58	90	15
101018	Carolift 140	83-109* 4	75-105**	0-186°	134 62	140	35

# Carolift® 6000 / 6900

A telescopic wheelchair hoist with both powered lift and swivel for loads up to 181 kg.











Vehicle specific mounting brackets available 

✓ dealerweb.autoadapt.com

The Carolift 6000 and 6900 are wheelchair hoists designed to lift mobility devices weighing up to 181 kg into the boot of a vehicle. The offset arm gives the hoist the ability to reach around to the side of the vehicle to pick up a wheelchair from the pavement.

This Carolift has powered swivel and lift, operated via a hand-held control. The 6900 model also features a telescopic arm that assists in bypassing narrow door openings or wide bumpers. To achieve a perfect fit these hoists can be cut in both height and length upon installation.

### Quick facts

- Offset hoist arm reaches vehicle's side
- Telescopic hoist arm adds flexibility (6900 only)
- Powered lift and swivel
- High lift capacity
- Swivels up to 360°
- · Height, length and angle can be adjusted

### Specifications

POWER SUPPLY	12 V
LIFT CAPACITY	181 kg

To guarantee your safety Autoadapt products are designed and tested according to current directives and standards.

**NOTE!** Docking devices are sold separately.





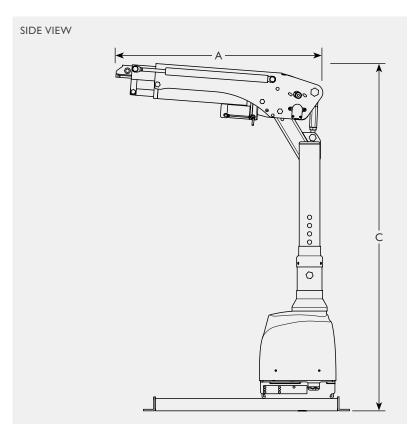
## Carolift® 6000 / 6900

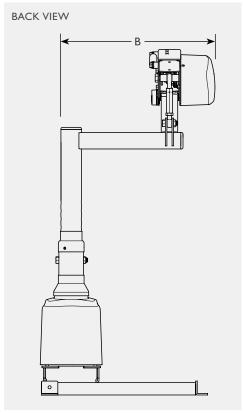
Dimensions and models

Requires a mounting bracket (101889) for installation.

Requires a docking device to lift a wheelchair.

Docking devices are available separately.





### Docking devices

 101150
 Claw and T-bar (max 90 kg)
 101149
 C-arm and T-bar (max 180 kg)

 101151
 2 point lift belt (max 90 kg)
 101666
 Pulley for Carolift 90 (max 90 kg)

 101152
 4 point lift belt (max 180 kg)
 101667
 Pulley for Carolift 140 (max 140 kg)

See page 64 for illustrations and descriptions.

		Installation	in vehicle	Wath	Height	√sle <sup>sc</sup> or	sure tension	s Lift <sup>c</sup> al	git <sup>i</sup> Unit. <b>n</b> eight
Carolift	6000 / 6900		Α	В	С	D			
101629	Carolift 6000	right	60-83*	54	86-104*	n/a	0-360°	181	36
101630	Carolift 6000	left	60-83*	54	86-104*	n/a	0-360°	181	36
101631	Carolift 6900	right	63-83	53	86-104*	20	0-360°	181	38
101632	Carolift 6900	left	63-83	53	86-104*	20	0-360°	181	38
101889	Universal mounting bracket								

# Carolift docking devices

## Hoisting and stowing

### Manual wheelchair (Carolift 40, Carolift 90, Carolift 140)



### The loop

For a manual wheelchair. Carolift 90/140 only. Max 25 kg.

100621 The loop



### Clamping claw

For a folded manual wheelchair, placed vertically. Max 25 kg.

101147 Clamping claw



### Claw and T-bar

For a folded manual wheelchair, placed horizontally. Max 25 kg.

101148 Claw and T-bar

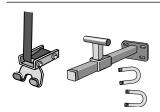


### Carony docking device

For a Carony chassis.

**101518** for Carony 12"/24" **104080** for Carony 16"

### Powered wheelchair / scooter (Carolift 90, Carolift 140, Carolift 6000, Carolift 6900)



### Claw and T-bar

For a powered wheelchair/scooter, without the seat. Max 90 kg.

101150 Claw and T-bar



### Carony docking device

For a Carony Go chassis.

101518 Carony docking device



### 2 point lift belt

For all types of mobility devices. Max 90 kg.

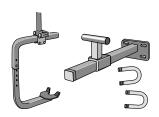
101151 2 point lift belt



### 4 point lift belt

For all types of mobility devices. Max 180 kg.

101152 4 point lift belt



### C-arm and T-bar

For a powered wheelchair/scooter, with the seat. Max 180 kg.

101149 C-arm and T-bar



### Pulley

A loop for optional docking devices. Max 90/140 kg.

101666 Pulley for Carolift 90101667 Pulley for Carolift 140